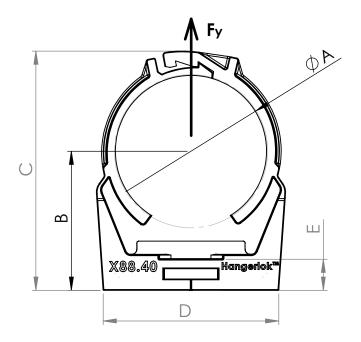
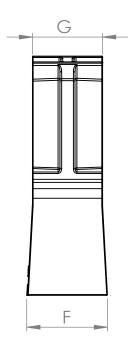
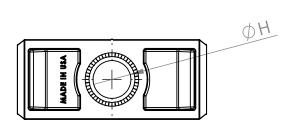
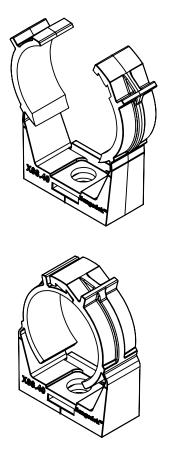
PARAMETRIC TABLE												
H88 SERIES	ØΑ			В		_	Э	_	G	ØН	Fy	
		Inch	MM	Ь	C	U		Г	G	рп	(Straight Pull, lbs)	
H88.40-LOK	Min	1.57	40.0	1.35	2.34	1.83	0.32	0.85	0.73	0.39	300-430	
	Max	1.71	43.5	1.53	2.58							









PROPRIETARY AND CONFIDENTIAL

THIS DRAWING AND INFORMATION HEREIN IS THE PROPERTY OF LITCHFIELD INTERNATIONAL INC., AND IS TO BE USED IN STRICT CONFIDENCE. THIS DRAWING SHALL NOT BE REPRODUCED, COPIED OR GIVEN TO ANY THIRD PARTY WITHOUT EXPRESSED WRITTEN PERMISSION FROM LITCHFIELD INTERNATIONAL INC.

DIMENSIONS ARE IN: INCH		NAME	DATE	1						
TOLERANCES UNLESS SPECIFIED	DRAFTSMAN	PDT	7/8/2018		e de la co	Litchfield International Inc.				
.XXX ±0.005	CHECKER	PDT		₫ .						
.XX ±0.03 .X ±0.01	DESIGNER	HANGERLOK		PART DESCRIPTION H88.40-LOK						
ANGULAR ±1°	APPROVED	HANGERLOK		ASSY NO. PC PART NO.						
MATERIAL	RELEASE DATE	:ASE DATE					H88.40-LOK			
SEE NOTE	COMMENTS / REMARKS			SIZE	SIZE DWG NO.			REV.		
FINISH SEE NOTE	1. WEIGHT: SEE NOTE			Α		H88.40-LOK 0			01	
	2. VOLUME : SEE NOTE			SCALE: 2:1						
QUANTITY SEE NOTE							SHEET		1 OF 1	